

HARRINGTO

# EM/SEM Mini Electric Chain Hoists

# HARRINGTON

## **Working Harder For You**

In 1876, Edwin Harrington dramatically improved the self-sustaining hoist by introducing the worm-gear design. Since then, the company he founded has earned a proud reputation for product innovations and consistent quality that our customers count on to meet their diverse requirements.

Over the years we have developed and grown by recognizing the value of our customers and responding to your needs. The daily mission of our organization is to provide you, the customer, with the highest quality in our products, service and support.

In addition to our superior products and expanded facilities, we offer a Sales and Customer Service team that is dedicated to serving you, a well qualified Engineering Department to support your technical needs and a full support staff who all know the importance of working together to provide solutions for your material handling projects.

We are working harder to be the supplier-of-choice for all of your hoist and crane applications.

## Table of Contents

EM/SEM Mini	i Electric Chain Hoists
	Unique Features
	Features and Benefits
EM Three Pha	ase Mini Electric Chain Hoists
	Standard Specifications and Dimensions
SEM Single P	hase Mini Electric Chain Hoists
	Standard Specifications and Dimensions
Options and T	Fechnical Data
Conformance	
Product Code	
Complete Pro	duct Offering



## **EM/SEM Mini Electric Chain Hoists**

FLECTRIC

41Y8

Elizabethtown

**Unique Features** 

## **UL Listed**

Certified and listed to UL1340 "Standard for Hoists" and CSA 22.2 No. 33 for "Construction and Test for Electric Cranes and Hoists."



Fast acting and durable current driven electromagnetic brake. 5 year warranty.

4



## Unique Chain Guide

Discharges chain from the side of the host body preventing tangling when winding up slack chain.



## **Forged Carbon Steel Hooks**

Under excessive loads will open gradually and not fracture. Ball bearings produce smooth rotation. Bottom hook will swivel 360 degrees. Heavy-duty hook latches are standard.

## Solid State Relay Board

Has no mechanical contacts for extended lifetime and microcontroller provides protection from fast reverse, phase loss & reversal (3ph), overcurrent, overtemperature, and overvoltage. Includes electronic overload limiter and an LED error indicator.



## Low Profile Upper Limit Switch

Protects the hoist from overwinding and offers exceptional headroom.



## Sleek Rounded IP65 Body

Compact and rugged die-cast aluminum body with no sharp edges. Superior ingress protection makes it suitable for both indoor and outdoor applications.



## **Friction Clutch**

Rotor integrated friction clutch outside of the load path provides consistent performance over a wide temperature range.



## Grease-Packed Gearbox

For demanding industrial applications.



## Nickel-Plated Load Chain

Grade 80, super strength load chain with superior corrosion resistance.



## Durable Push Button Pendant

Easy to use, one-handed operation. Emergency Stop is standard.



## **Easy Access Suspension**

External pin allows for quick change from hook to lug for trolley mount configurations.



# HARRINGTON

## **EM/SEM Mini Electric Chain Hoists**

**Grease-Packed Gearbox** For demanding industrial applications.






#### **Solid State Relay Board**

Has no mechanical contacts for extended lifetime and microcontroller provides protection from fast reverse, phase loss & reversal (3ph), overcurrent, overtemperature, and overvoltage. Includes electronic overload limiter and an LED error indicator.

Completely Sealed Housing IP65 rated and UL approved

for both indoor and outdoor applications.



Nickel-Plated Load Chain

Grade 80, super strength load chain with superior corrosion resistance.





# EM Mini Electric Chain Hoists with Hook Suspension



EM003L

8

Our EM Series three phase mini electric chain hoists were designed with a state-of-the-art control system using Solid State Relay (SSR) technology and a microcontroller (MCU) to increase the longevity of the hoist and provide superior safety functions. These high quality, low-headroom, full-featured hoists provide reliable performance in medium- to heavy-duty industrial settings, rental and repair shops and garages.

#### **Features and Benefits**

#### UL<sup>®</sup> Listed

Certified and listed to UL 1340 "Standard for Hoists" and CSA 22.2 No. 33 "Construction and Test of Electric Cranes and Hoists."

#### High Performance Motor Brake Fast acting and durable current

driven electromagnetic brake. **5 year warranty.** 

#### **Unique Chain Guide**

Discharges chain from the side of the host body preventing tangling when winding up slack chain. Heat treated for durability.

#### Forged Carbon Steel Hooks

Under excessive loads will open gradually and not fracture. Ball bearings produce smooth rotation. Bottom hook will swivel 360°. Heavy-duty hook latches are standard.

#### Solid State Relay Board

Has no mechanical contacts for extended lifetime and microcontroller provides protection from fast reverse, phase loss and reversal, overcurrent, overtemperature, and overvoltage. Includes electronic overload limiter and an LED error indicator.

#### Sleek Rounded IP65 Body

Compact and rugged die-cast aluminum body with no sharp edges. Superior ingress protection makes it suitable for both indoor and outdoor applications.

#### **Friction Clutch**

Rotor integrated friction clutch outside of the load path provides consistent performance over a wide temperature range. **Grease-Packed Gearbox** For demanding industrial

applications.

#### Nickel-Plated Load Chain

Grade 80, super strength load chain with superior corrosion resistance.

#### **Chain Container**

Optional black canvas chain container designed with two secure attachment points.

#### **Standard Hoist Specifications**

Capacity Range 250 – 1000 lbs

### Standard Voltages

(200-230)-3-60; 200-3-50; (380-460)-3-60; (380-400)-3-50

Control Voltage DC24V

Duty Cycle\* 30 minutes

Classification\* ASME H4 ISO M5

FEM 2m

Conformance\* UL1340/CSA 22.2 ASME B30.16

Ratings Hoist - IP65

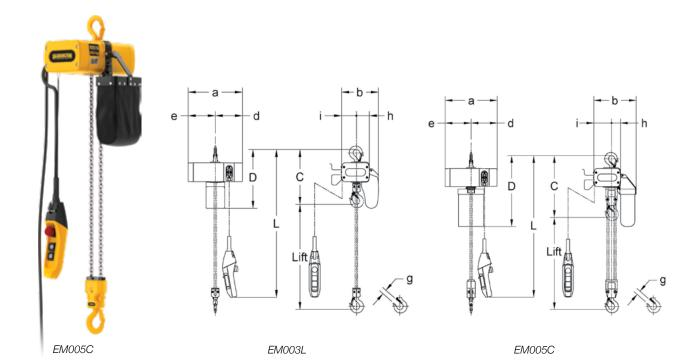
Standard Lift 10' (other lengths available)

Standard Pendant Length Standard pendant hangs approximately 4' above the hoist's fully extended bottom hook (longer lengths available)

Power Supply Cord 15' (longer lengths available) **Operating conditions** Recommended for -4° to +104° F and humidity of 85% or less

**Overload protection** Standard Electronic through SSR board

Over-lifting protection Standard Friction clutch outside of load path Upper limit switch



## EM 3-PHASE SINGLE SPEED HOIST - SPECIFICATIONS

				L	ifting Motor	3 Phase 60 H	Iz	L	ifting Motor	3 Phase 50 H	Iz	Load Chain		
		Standard	Push Button Cord	Lifting			Current 1ps)	Lifting			Current 1ps)	Diameter (mm) x		Weight for Additional One Foot
Cap. (lb)	Product Code	Lift (ft)	L (ft)	Speed (ft/min)	Output (Hp)	@200 - 230V	@380 - 460V	Speed (ft/min)	Output (Hp)	@200V	@380 - 400V	Chain Fall Lines	Net Weight (lb)	of Lift (lb)
250	EM001S			32	0.34	1.4	0.7	26	0.34	1.4	0.6	4.0 x 1	30.9	0.24
500	EM003L	10	8.2	16	0.34	1.4	0.7	13	0.34	1.4	0.6	4.0 x 1	30.9	0.24
1000	EM005C			8	0.34	1.4	0.7	6.5	0.34	1.4	0.6	4.0 x 2	35.3	0.48

EM 3-PH	IASE SINGLE	SPEED I	HOIST —	DIMENS	IONS					
Cap. (lb)	Product Code	Headroom C (in)	D (in)	a (in)	b (in)	d (in)	e (in)	g (in)	h (in)	i (in)
250	EM001S	11.6	12.4	11.5	7.9	5.7	5.7	0.9	2.8	3.1
500	EM003L	11.6	12.4	11.5	7.9	5.7	5.7	0.9	2.8	3.1
1000	EM005C	13.6	16.1	11.5	9.4	5.7	5.7	0.9	2	3.9



# EMP Mini Electric Chain Hoists with Push Trolley



Harrington's EM series three-phase mini electric chain hoist can be paired with our PT push trolley when you need to move material distances. This combination is ideal for workstations and occasional moves.

#### Features and Benefits

#### UL<sup>®</sup> Listed

Certified and listed to UL 1340 "Standard for Hoists" and CSA 22.2 No. 33 "Construction and Test of Electric Cranes and Hoists."

#### **High Performance Motor Brake** Fast acting and durable current driven electromagnetic brake

driven electromagnetic brake. 5 year warranty.

#### **Unique Chain Guide**

Discharges chain from the side of the host body preventing tangling when winding up slack chain. Heat treated for durability.

#### Forged Carbon Steel Hooks

Under excessive loads will open gradually and not fracture. Ball bearings produce smooth rotation. Bottom hook will swivel 360°. Heavy-duty hook latches are standard.

#### Solid State Relay Board

Has no mechanical contacts for extended lifetime and microcontroller provides protection from fast reverse, phase loss and reversal, overcurrent, overtemperature, and overvoltage. Includes electronic overload limiter and an LED error indicator.

#### Sleek Rounded IP65 Body

Compact and rugged die-cast aluminum body with no sharp edges. Superior ingress protection makes it suitable for both indoor and outdoor applications.

#### **Friction Clutch**

Rotor integrated friction clutch outside of the load path provides consistent performance over a wide temperature range.

#### **Grease-Packed Gearbox** For demanding industrial

applications.

#### Nickel-Plated Load Chain

Grade 80, super strength load chain with superior corrosion resistance.

#### Chain Container

Optional black canvas chain container designed with two secure attachment points.

#### EMP003L

Standard Trolley Specifications

**Capacity Range** 250 – 1000 lbs

#### Shafts

Standard shafts fit wide range Longer shafts for wider beams Spacers for easy adjustments

Drop Stops

Standard Bumpers

Optional

#### Wheels

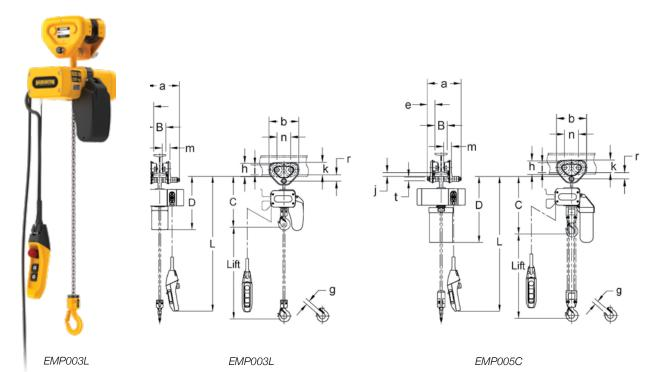
All steel Sealed ball bearings Fit flat or tapered beam flange

#### Standard Pendant Length

Standard pendant hangs approximately 4' above the hoist's fully extended bottom hook (longer lengths available)

#### Standard Power Supply Length

15' (longer lengths available)



#### EMP 3-PHASE SINGLE SPEED HOIST WITH PUSH TROLLEY - SPECIFICATIONS

				Liftin	ig Motor	3 Phase	60 Hz	Liftin	g Motor	3 Phase	50 Hz		Width				
			Push Button				Current 1ps)				Current nps)	Adjust I (i	tability B n)	Minimum Allow. Radius	Load Chain Diameter (mm)		Weight for Additional
Cap. (lb)	Product Code	Standard Lift (ft)	Cord L (ft)	Lifting Speed (ft/min)		@200 - 230V	@380 - 460V	Lifting Speed (ft/min)	Output (Hp)	@200V	@380 - 400V	Standard	Optional	for Curve (in)	x Chain Fall Lines	Net Weight (Ib)	One Foot of Lift (lb)
250	EMP001S			32	0.34	1.4	0.7	26	0.34	1.4	0.6		4.01 to		4.0 x 1	39.7	0.24
500	EMP003L	10	8.2	16	0.34	1.4	0.7	13	0.34	1.4	0.6	2.28 to 4.00	8.00 OR	43.3	4.0 x 1	39.7	0.24
1000	EMP005C			8	0.34	1.4	0.7	6.5	0.34	1.4	0.6	4.00	8.01 to 12.00		4.0 x 2	44.1	0.48

## EMP 3-PHASE SINGLE SPEED HOIST WITH PUSH TROLLEY — DIMENSIONS

Cap. (lb)	Product Code	Headroom C (in)	D (in)	a (in)	b (in)	e (in)	g (in)	h (in)	i (in)	j (in)	k (in)	m (in)	n (in)	r (in)	t (in)
250	EMP001S	12.2	13	8.0	7.2	1.8	0.9	3.2	2.4	0.8	3.0	1.9	3.3	1.5	0.9
500	EMP003L	12.2	13	8.0	7.2	1.8	0.9	3.2	2.4	0.8	3.0	1.9	3.3	1.5	0.9
1000	EMP005C	14.3	16.7	8.0	7.2	1.8	0.9	3.2	2.4	0.8	3.0	1.9	3.3	1.5	0.9



## SEM Mini Electric Chain Hoists with Hook Suspension



Harrington's SEM series single phase mini electric chain hoists are designed for areas that offer only single phase power. Built for durability and safety with Solid State Relay (SSR) technology and a microcontroller unit (MCU), this hoist delivers reliable operation in places with limited space.

#### **Features and Benefits**

#### UL<sup>®</sup> Listed

Certified and listed to UL 1340 "Standard for Hoists" and CSA 22.2 No. 33 "Construction and Test of Electric Cranes and Hoists."

#### High Performance Motor Brake Fast acting and durable current

driven electromagnetic brake. 5 year warranty.

#### **Unique Chain Guide**

Discharges chain from the side of the host body preventing tangling when winding up slack chain. Heat treated for durability.

#### Forged Carbon Steel Hooks

Under excessive loads will open gradually and not fracture. Ball bearings produce smooth rotation. Bottom hook will swivel 360°. Heavy-duty hook latches are standard.

#### Solid State Relay Board

Has no mechanical contacts for extended lifetime and microcontroller provides protection from fast reverse, overcurrent, overtemperature, and overvoltage. Includes electronic overload limiter and an LED error indicator.

#### Sleek Rounded IP65 Body

Compact and rugged die-cast aluminum body with no sharp edges. Superior ingress protection makes it suitable for both indoor and outdoor applications.

#### **Friction Clutch**

Rotor integrated friction clutch outside of the load path provides consistent performance over a wide temperature range. **Grease-Packed Gearbox** For demanding industrial

applications.

#### Nickel-Plated Load Chain

Grade 80, super strength load chain with superior corrosion resistance.

#### Chain Container

Optional black canvas chain container designed with two secure attachment points.

SEM003L

#### **Standard Hoist Specifications**

**Capacity Range** 500 – 1000 lbs

**Standard Voltages** (115-120)-1-60; (220-230)-1-60

Control Voltage DC24V

Duty Cycle\* 30 minutes

Classification\* ASME H4 ISO M5 FEM 2m Conformance\* UL1340/CSA 22.2 ASME B30.16

Ratings Hoist - IP65

Standard Lift 10' (other lengths available)

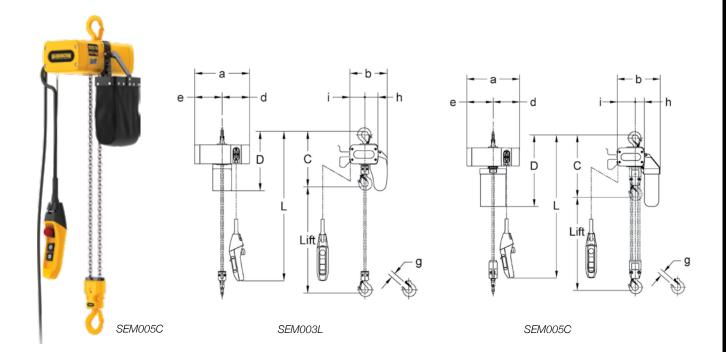
Standard Pendant Length Standard pendant hangs approximately 4' above the hoist's fully extended bottom hook (longer lengths available) **Power Supply Cord** 15' (longer lengths available)

**Operating conditions** Recommended for +14° to +104° F and humidity of 85% or less

Overload protection Standard Electronic through SSR board

Over-lifting protection Standard Friction clutch outside of load path Upper limit switch

12



## SEM 1-PHASE SINGLE SPEED HOIST - SPECIFICATIONS

					Lifting Motor	1 Phase 60 Hz				
		Standard	Push Button Cord	Lifting		Rated ( (an	Current 1ps)	Load Chain Diameter (mm) x		Weight for Additional One Foot
Cap. (lb)	Product Code	Lift (ft)	L (ft)	Speed (ft/min)	Output (Hp)	@115 – 120V	@220 – 230V	Chain Fall Lines	Net Weight (Ib)	of Lift (lb)
500	SEM003L	10		12	0.22	4.6	2.3	4.0 x 1	30.9	0.24
1000	SEM005C	10	8.2	6	0.22	4.6	2.3	4.0 x 2	35.3	0.48

SEM 1-F	PHASE SINGL	E SPEED	HOIST -	— DIMEN	SIONS					
Cap. (lb)	Product Code	Headroom C (in)	D (in)	a (in)	b (in)	d (in)	e (in)	g (in)	h (in)	i (in)
500	SEM003L	11.6	12.4	11.5	7.9	5.7	5.7	0.9	2.8	3.1
1000	SEM005C	13.6	16.1	11.5	9.4	5.7	5.7	0.9	2	3.9



# SEMP Mini Electric Chain Hoists with Push Trolley



Harrington's SEM Series single-phase mini electric chain hoist can be paired with our PT push trolley to transport material from one location to another. This combination is the best choice for work that requires infrequent moves in an area that has single phase power available.

#### **Features and Benefits**

#### UL<sup>®</sup> Listed

Certified and listed to UL 1340 "Standard for Hoists" and CSA 22.2 No. 33 "Construction and Test of Electric Cranes and Hoists."

#### **High Performance Motor Brake** Fast acting and durable current

driven electromagnetic brake. **5 year warranty.** 

#### **Unique Chain Guide**

Discharges chain from the side of the host body preventing tangling when winding up slack chain. Heat treated for durability.

#### Forged Carbon Steel Hooks

Under excessive loads will open gradually and not fracture. Ball bearings produce smooth rotation. Bottom hook will swivel 360°. Heavy-duty hook latches are standard.

#### Solid State Relay Board

Has no mechanical contacts for extended lifetime and microcontroller provides protection from fast reverse, overcurrent, overtemperature, and overvoltage. Includes electronic overload limiter and an LED error indicator.

#### Sleek Rounded IP65 Body

Compact and rugged die-cast aluminum body with no sharp edges. Superior ingress protection makes it suitable for both indoor and outdoor applications.

#### **Friction Clutch**

Rotor integrated friction clutch outside of the load path provides consistent performance over a wide temperature range. Grease-Packed Gearbox For demanding industrial

applications.

#### Nickel-Plated Load Chain

Grade 80, super strength load chain with superior corrosion resistance.

#### Chain Container

Optional black canvas chain container designed with two secure attachment points.

SEMP003L

#### **Standard Trolley Specifications**

**Capacity Range** 500 – 1000 lbs

#### Shafts

Standard shafts fit wide range Longer shafts for wider beams

Spacers for easy adjustments **Drop Stops** 

Standard Bumpers

Optional

#### Wheels

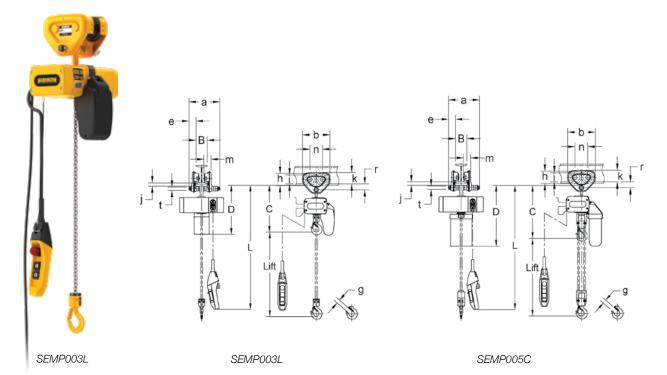
All steel Sealed ball bearings Fit flat or tapered beam flange

#### Standard Pendant Length

Standard pendant hangs approximately 4' above the hoist's fully extended bottom hook (longer lengths available)

#### Standard Power Supply Length

15' (longer lengths available)



## SEMP 1-PHASE SINGLE SPEED HOIST WITH PUSH TROLLEY — SPECIFICATIONS

					ifting Motor	1 Phase 60 Hz	!		Width				
			Push Button				Current ips)	í í	ability 3 n)	Minimum Allow. Radius	Load Chain Diameter (mm)		Weight for Additional
Cap. (Ib)	Product Code	Standard Lift (ft)	Cord L (ft)	Lifting Speed (ft/min)	Output (Hp)	@115 – 120V	@220 – 230V	Standard	Optional	for Curve (in)	x	Net Weight (Ib)	One Foot
500	SEMP003L			12	0.22	4.6	2.3		4.01 to		4.0 x 1	39.7	0.24
1000	SEMP005C	10	8.2	6	0.22	4.6	2.3	2.28 to 4.00	8.00 OR 8.01 to 12.00	43.3	4.0 x 2	44.1	0.48

## SEMP 1-PHASE SINGLE SPEED HOIST WITH PUSH TROLLEY — DIMENSIONS

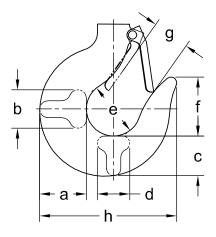
Cap. (Ib)	Product Code	Headroom C (in)	D (in)	a (in)	b (in)	e (in)	g (in)	h (in)	i (in)	j (in)	k (in)	m (in)	n (in)	r (in)	t (in)
500	SEMP003L	12.2	13	8.0	7.2	1.8	0.9	3.2	2.4	0.8	3.0	1.9	3.3	1.5	0.9
1000	SEMP005C	14.3	16.7	8.0	7.2	1.8	0.9	3.2	2.4	0.8	3.0	1.9	3.3	1.5	0.9



## **Options and Technical Data**

EM/SEM	H O O	K — D	IMEN	SION	S				
Capacity Code	Hook*	a (in)	b (in)	c (in)	d (in)	e (in)	f (in)	g (in)	h (in)
All Models	T&B	0.8	0.5	0.7	0.5	1.4	1.4	0.9	3.9

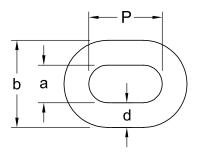
\*T=top hook, B=bottom hook.



Hook Dimensions

## EM/SEM CHAIN-DIMENSIONS

Cap.	Product	d	a	b	P
(lb)	Code	(in)	(in)	(in)	(in)
250 to 1000	All Models	0.16	0.20	0.53	0.48



Chain Dimensions

## **Duty Classifications**

			Operation time ra	tings at $\mathcal{K}$ = 0.65	
Hoist	Typical areas of application	Uniformly work p			quent eriods
duty class		Max. on time, min/ hr	Max. No. starts/ hr	Max. on time from cold start, min	Max. No. of starts
H2	Light machine shop fabricating, service, and maintenance; loads and utilization randomly distributed; rated loads infrequently handled	7.6 (12.5%)	75	15	100
НЗ	General machine shop fabricating, assembly, storage, and warehousing; loads and utilization randomly distributed	15 (25%)	150	30	200
H4	High volume handling in steel warehouses, machine shops, fabricating plants and mills, and foundries; manual or automatic cycling operations in heat treating and plating; loads at or near rated load frequently handled	30 (50%)	300	30	300

The grade symbols are identical to those of ASME HST-1M. (Performance standard for Electric Chain Hoist) \*K - mean effective load factor

State of loading		Total duration of use (h)						
		200	400	800	1600	3200	6300	12500
Light	Mechanisms subjected very rarely to the maximum load and, normally, to light loads	_	-	M1	M2	MЗ	M4	M5
Moderate	Mechanisms subjected fairly frequently to the maximum load but, normally, to rather moderate loads	-	M1	M2	MЗ	M4	M5	M6
Heavy	Mechanisms subjected frequently to the maximum load and, normally, to loads of heavy magnitude	M1	M2	MЗ	M4	M5	M6	-
Very heavy	Mechanisms subjected regularly to the maximum load	M2	MЗ	M4	M5	M6	_	-

This classification refers to ISO 4301-1 and applies to the mechanical components including gears and bearings except for consumable parts.

## Conformance

Harrington's electric chain hoists are produced to comply with:

- UL 1340, "Standard for Hoists" and CSA 22.2 No. 33 "Construction and Test for Electric Cranes and Hoists."
- · ANSI/NFPA 70, "National Electrical Code"
- ANSI/ASME B30.16, "Safety Standard Overhead Hoists (Underhung)"
- ANSI/ASME HST-1M, "Performance Standard for Electric Chain Hoists"

Harrington's manual and electric-powered trolleys are produced to comply with the trolley-related requirements of:

- · OSHA Section 1910.179 of Title 29, "Occupational Safety and Health Regulations-Overhead and Gantry Cranes"
- ANSI/ASME B30.11, "Safety Standard Monorails and Underhung Cranes"
- ANSI/ASME B30.17, "Safety Standard Overhead and Gantry Cranes (Top Running Bridge, Single Girder, Underhung Hoist)"

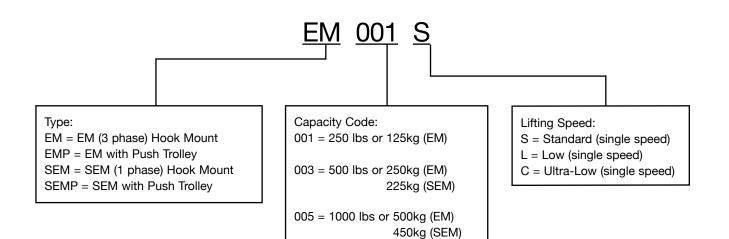
25000

M6

\_



## **Product Code for EM/SEM Mini Electric Chain Hoists**



## **Complete Product Offering**

Over the years Harrington has continued to respond to the needs of our customers by further expanding our product offerings. In addition to the many models described in this catalog, our full series of product catalogs, as shown below, will provide you with all of the information you will need to answer questions, specify a product and place an order. For catalog copies or answers to specific product questions, please contact our Customer Service Department by calling 800-233-3010 or e-mail customerservice@harringtonhoists.com



#### Manual Hoist Products Catalog

Refer to this Harrington catalog for detailed information on the following:

- Lever hoists Hand chain hoists
- · Low headroom trolley hoists · Push and geared trolleys
- · Hoist load testers

#### **Electric Chain Hoists Catalog**

Hoist and trolley combinations

Refer to this Harrington catalog for detailed information on the following:

- · Three phase electric hoists and trolleys
- · Single phase electric hoists and trolleys
- Ergonomic electric hoists



#### **Air Powered Hoists Catalog**

Refer to this Harrington catalog for detailed information on the following:

- Compact Mini-Cat with pendant, cord and manipulator controls
- · Air hoists with pendant and cord controls
- Air trolleys



#### **Electric Wire Rope Hoists Catalog**

Refer to this Harrington catalog for detailed information on the following: · Ultra-low headroom trolley hoists



#### **Complete Cranes Catalog**

Refer to this Harrington catalog for detailed information on the following:

- Heavy-duty Class C single girder top running and underhung cranes
- · Heavy-duty Class C double girder top running and underhung cranes
- · Medium-duty top running and underhung push cranes
- Crane control panels





#### **Below-The-Hook and Material Handling Equipment**

Refer to this Harrington catalog for detailed information on the following:

- · Lifting beams and spreader beams
- · Roll lifters, coil lifters and tongs
- · Sheet lifters and pallet lifters
- Fork truck accessories
- · Material stands and material baskets

## CONTACT YOUR NEARBY HARRINGTON DISTRIBUTOR



## Warranty

All products sold by Harrington Hoists, Inc. are warranted to be free from defects in material and workmanship from date of shipment by Harrington for the following periods:

1 year—Electric and Air Powered Hoists (excluding (N)ER2 Enhanced Features Models, EQ/SEQ Hoists), Powered Trolleys, Powered Tiger Track Jibs and Gantries, Crane Components, Spare/Replacement Parts, **Below-The-Hook and Material Handling Equipment** 

2 years—Manual Hoists & Trolleys, Beam Clamps

3 years—(N)ER2 Enhanced Features Model Hoists, EQ/SEQ Hoists, EM/SEM Hoists, RY Wire Rope **Trolley Hoists** 

5 years—Manual Tiger Track Jibs and Gantries, TNER, TEM/TSEM, EQ/SEQ and RY Pull-Rotor Motor Brake 10 years—(N)ER2 "The Guardian" Smart Brake

The product must be used in accordance with manufacturer's recommendations and must not have been subject to abuse, lack of maintenance, misuse, negligence, or unauthorized repairs or alterations.

Should any defect in material or workmanship occur during the above time period in any product, as determined by Harrington Hoist's inspection of the product, Harrington Hoists, Inc. agrees, at its discretion, either to replace (not including installation) or repair the part or product free of charge and deliver said item F.O.B. Harrington Hoists, Inc. place of business to customer.

Customer must obtain a Return Goods Authorization as directed by Harrington or Harrington's published repair center prior to shipping product for warranty evaluation. An explanation of the complaint must accompany the product. Product must be returned freight prepaid. Upon repair, the product will be covered for the remainder of the original warranty period. Replacement parts installed after the original warranty period will only be eligible for replacement (not including installation) for a period of one year from the installation date. If it is determined there is no defect, or that the defect resulted from causes not within the scope of Harrington's warranty, the customer will be responsible for the costs of returning the product.

Harrington Hoists, Inc. disclaims any and all other warranties of any kind expressed or implied as to the product's merchantability or fitness for a particular application. Harrington will not be liable for death, injuries to persons or property or for incidental, contingent, special or consequential damages, loss or expense arising in connection with the use or inability whatever, regardless of whether damage, loss or expense results from any act or failure to act by Harrington, whether negligent or willful, or from any other reason.

Harrington Hoists, Inc. 401 West End Avenue Manheim, PA 17545

















Toll Free: 800-233-3010

Phone: 717-665-2000

Fax: 717-665-2861

Rev 0 Copyright © 2022 10-22 Item No. C-EM/SEM-ECH

Specifications and dimensions are subject to change without notice.